EXAM METHOD ENGINEERING

March 1, 2011

11:00 -13:00

Educ-Alfa

NAME:	STUDENTNR.:
	1

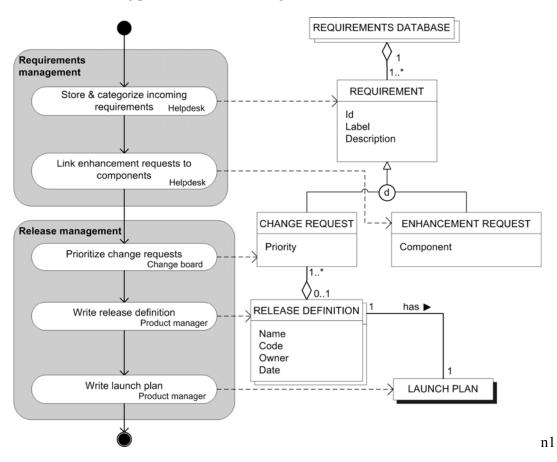
- This exam consists of 5 questions on 11 pages. Please first check whether you have properly obtained **all** pages.
- Enter the answers in the space allocated. In case you need more space you can use the back of the pages. Make a proper reference to such an extra part on the back.
- When you have finished the exam you should submit the complete package stapled in the correct order.
- The results of the exam will be communicated to you through the website of the course as soon as possible.

1	12	
2	15	
3	15	
4	28	
5	30	
Total	100	
Grade		

Good luck!

1. PDD constructs

Given the following process-deliverable diagram:



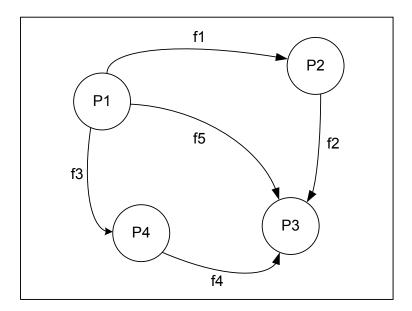
a. What are the open and closed concept(s) in this process-deliverable diagram?

b. Explain the notions of closed and open concepts.

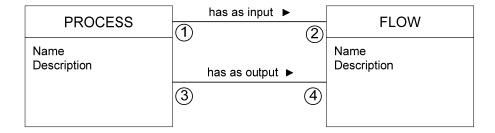
c.	What does the 'd' in the generalization-construct mean? Explain.
d.	Name and explain the two other ways to specify the type of generalization.

2. Multiplicity

Shown below is a generic example of a Data Flow diagram. This Data Flow diagram only has Processes and Flows, and no Stores, nor Control flows.



The following diagram is an incomplete meta-model of a Data Flow diagram:



a. A flow is output from precisely one process.
Position:
Value:

b. A flow may point to at most one process.
Position:
Value:

c. A process may have any number of input flows.
Position:
Value:

d. A process may have any number of output flows.
Position:
Value:
Value:
Value:
Value:
Value:

e. Rule c and d imply that dangling processes are allowed, i.e. processes without input flows and output flows. Suppose we want to forbid dangling processes in Data Flow diagrams.

What should be changed or added to the meta-model to include this?

There are four standard multiplicity values for associations in a meta-model: 0..1, 0..*, 1 and 1...*. Give the position (1, 2, 3 or 4) and value of the multiplicity for the following rules.

3. Meta-data modeling

Below, a traceability matrix for tracing product requirements is presented. In this matrix, product requirements are linked to topic owners and conceptual solutions.

	Traceability between Product Requirement & Conceptual Solution							
Product			Topic Owner		Conceptual Solution			
S.No	Requirement	Des cription	Hyderabad	Holland	Group	Doc. No.	Author	Is BR addressed?
1	PR1-101002	Project Estimation	Vijay	Ernico	TPH	D1295 US	Vijay	No
2	PR1-101244	Bottom-up estimating with amounts, without the use of cost objects	Vijay	Ernico	ТРН	D1296A US	Rao	Yes
3	PR1-101245	Both types of estimating within one estimate	Kumar	Ernico	TPH	D1296A US	Rao	Yes
4	PR1-101247	Schedule estimation	Vijay	de Bruin	SGB	D1296B US	Rao	Yes
5	PR1-101012	Integration Project with Microsoft Excel	Vijay	de Bruin	SGB	D1296B US	Rao	Yes

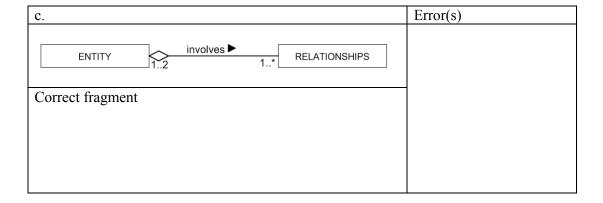
Create the meta-data model for this traceability matrix, consisting of concepts and their properties, and the relationships between these concepts. You do not have to include the concept table.

4. Find the error

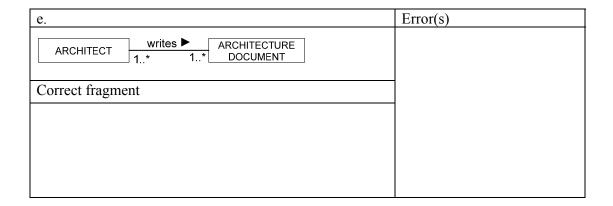
In this assignment, we show some method fragments, containing one or more errors. Explain every error, and draw a correct version of the method fragment next to the erroneous one.

a.	Error(s)	Correct fragment
STATE CHART 1* STATES		

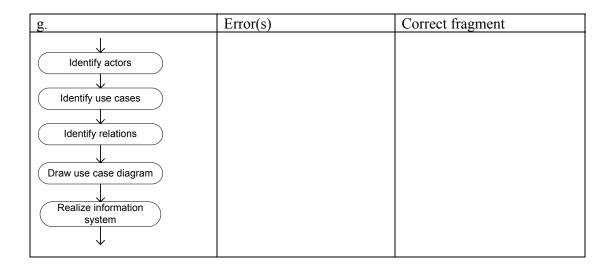
b.	Error(s)	Correct fragment
DELIVERABLE 0*		



d.	Error(s)	Correct fragment
REQUIREMENT Use case Scenarios		



f.	Error(s)	Correct fragment
FEATURE 1 LABEL 1 NUMBER		



5. Creating a PDD

In this assignment, we show a typical example of how software companies handle change requests.

Change analysis

Change management is concerned with the processes that are used to manage changes to system requirements. An important part of change management is the change analysis. There are seven basic activities in the change analysis process:

- 1. The change request is submitted by a stakeholder. It can be in the form of an email, phone call, meeting, etc. How this is documented, depends on the submitter.
- 2. The requirements engineer checks the change request to see if it is valid. Sometimes, stakeholders misunderstand the requirements and suggest unnecessary changes. In that case, the change request is rejected.
- 3. If the change request is valid, a change request form is created by the requirements engineer.
- 4. The requirements engineer lists the requirements that are directly affected by the change. This activity results in a requirements change list consisting of directly affected requirements.
- 5. The requirements engineer uses traceability information to find dependent requirements which may also be affected by the change. The dependent requirements are also added to the requirements change list.
- 6. The requirements engineer proposes the actual changes that must be made to the requirement.
- 7. The project manager estimates the costs of making the changes. This estimate should include both the effort required to make the change and the amount of calendar time needed. The availability of resources to implement the change must also be considered.
- 8. Negotiations with the requirements engineer, project manager and the stakeholders are held to check if the costs of the proposed changes are acceptable to them. At this stage, it may be necessary to go back to step 5, to propose alternative changes if the stakeholder feels that the change proposal is too expensive. Alternatively, the stakeholder may modify the CR so that the whole process has to be repeated.

During the change management process, information about the change and the system is documented in a change request form. Essential parts of a change request form are:

- Change request id
- Submitter
- Description of the change request
- Date that shows when the change request was submitted
- A list of directly affected and dependent requirements
- A status, which may have values such as 'rejected, 'under consideration' etc.
- a. List the sub activities that are carried out in the Change Analysis activity. Also, list the role(s) per sub activity.

Role(s)	Sub activity

which parts of		FORM consists of sub concept(s) and properties. Explain ould be modeled as <u>properties</u> and which should be <u>cept(s)</u> .
Properties	Explanation	
Sub concept(s)	Explanation	
		ived from the text. Describe for each concept whether you osed concept. Explain.
Concept	Type	Explanation

d. Translate the Change Analysis text into a process-deliverable diagram. Make good use of activities, sub activities (sequential, unordered, concurrent or conditional), initial and final states, and roles. Model the concepts (standard, open or closed), concept properties, and the relations between the different concepts (generalization, association or aggregation). It is allowed to abbreviate role names.